

DESCRIPTION

- Metal construction with a chrome finish
- G1/2 inlet connections
- For 17132 with 3 function handheld shower, wall bracket and 1500mm long hose
- For 17132MPL without handheld shower, with wall bracket and 1500mm long hose

OPERATION

- Lever style handle
- Pull-on / Push-off
- Temperature controlled through 90 degree arc of handle travel

FLOW

• Flowrate at 0.1Mpa: 6.0L/min minimum at spout side 4.0L/min minimum at shower side

CARTRIDGE

- Ceramic 35mm cartridge design
- Nonmetallic / nonferrous and ceramic material

STANDARD

• Designed to meet GB 18145

WARRANTY

• 5 years limited warranty against leaks and drips

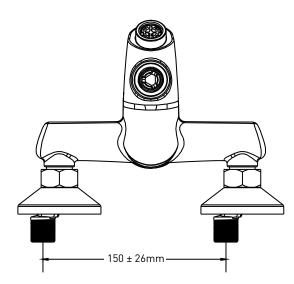


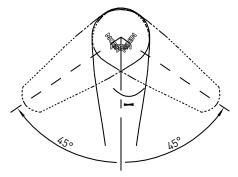
Specifications

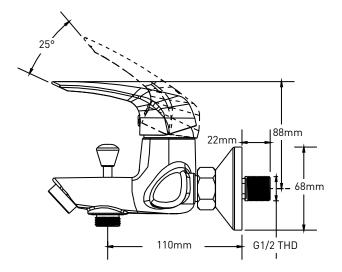
SPC14001 - 6/01



OPIA Single Handle Wall Mount Tub Shower MODELS: 17132 Series







CRITICAL DIMENSIONS DO NOT SCALE

SPC14001

08/25/2022 : Released 01