# MOEN®

### **DESCRIPTION**

• Metal construction with chrome and spot resistant stainless various finishes

### **OPERATION**

- Lever Style handle
- Pull-on/ Push-off
- Temperature controlled through 110 degree acr of handle travel

#### FI OW

• Flowrate is 6.0 L/min minimum @ 0.1Mpa Flowrate is 4.0L/min~9.0L/min with shower @ 0.1Mpa

#### STANDARDS

• Designed to meet GB 18145

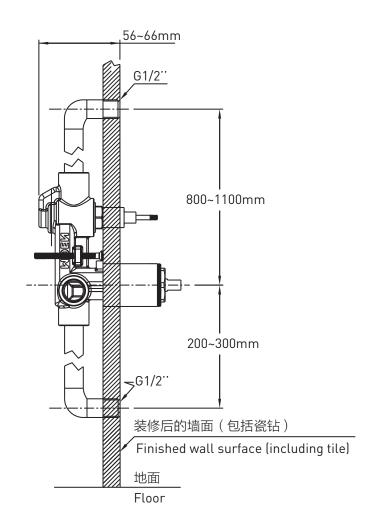
### WARRANTY

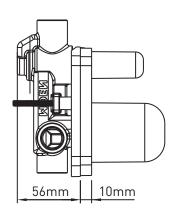
• 5 years limited warranty against leaks and drips

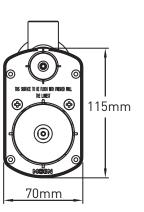
**Specifications** 

## In Wall Tub Shower Rough in

MODELS: R3500 R3500BL R3500SRN R3500BZG







CRITICAL DIMENSIONS DO NOT SCALE