



DESCRIPTION



• Metal construction with a chrome finish

OPERATION



- Lever style handle
- Pull-on / Push-off
- Temperature controlled through 110 degree arc of handle travel

FLOW



• Flowrate is 0.33L/s minimum under 0.3Mpa



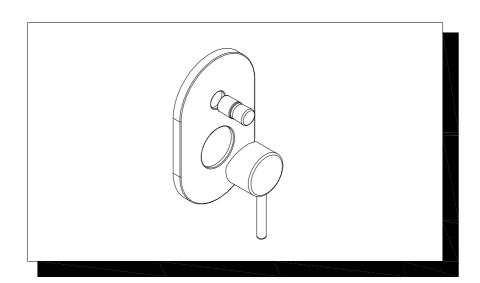
Ceramic 35mm cartridge designNonmetallic / nonferrous and ceramic material

STANDARD

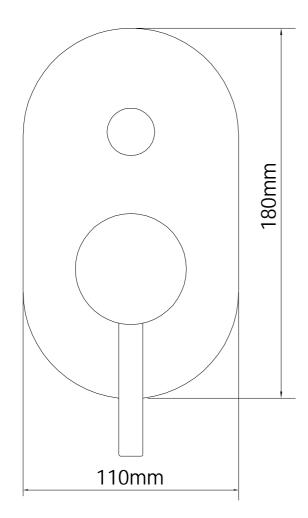


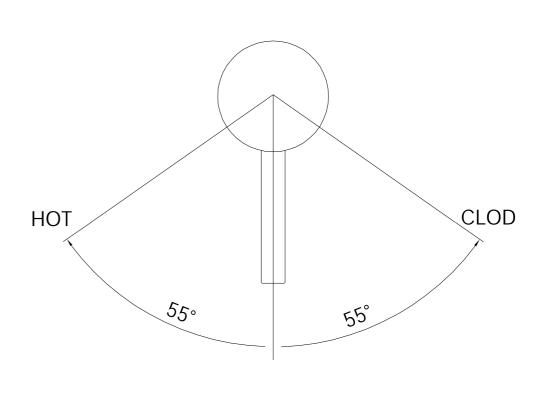
Designed to meet GB standard

• 5 years limited warranty against leaks and drips



CHARMANT Single handle in wall tub shower trim kit MODEL: T2285





CRITICAL DIMENSION (DO NOT SCALE)